IEEE ICOSST 2020 Virtual Conference Joining Guidance As Attendee/Listener

Downloading the WEBEX Tools.

Download CISCO WEBEX Meeting via link. Click to download

Or You can download via (https://www.webex.com/downloads.html)

Accessing the Conference.

Step 1: You will receive Invitation link our side via email.



Muhammad Hamza Ihtisham invites you to attend a Webex event.

This event requires registration. After you register, you'll receive a confirmation email message with instructions on how to join the event.

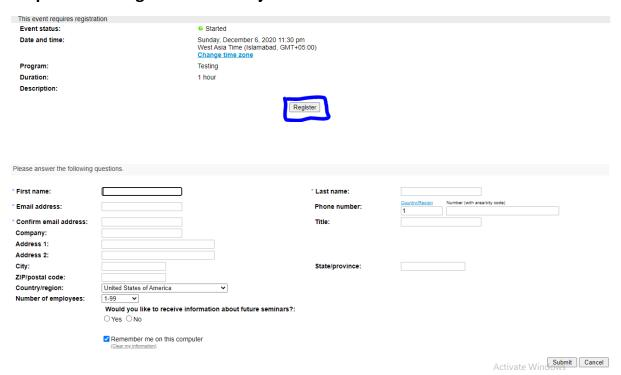


Sunday, December ■ 2020 11:30 pm, West Asia Time (Islamabad, GMT+05:00)

Host: Muhammad Hamza Ihtisham (wx10lahore@ieee.org)

Register

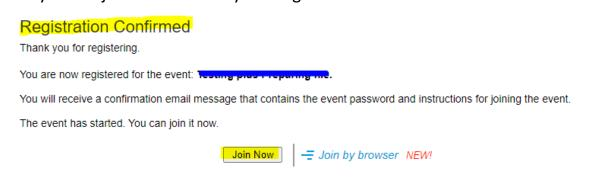
Step 2: CLICK Register EVENT to join the Conference.



Make sure you Enter the correct details; the submission will automatically send to you on your email.

Step 3: Joining WEBEX

After submission the form, the registration will automatically have confirmed and you can join the WEBEX by clicking on the Join Now Link.



Or you can join the Conference Via email, by clicking Join Event.

Your registration was approved for the following Webex event.

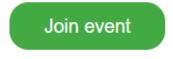
Host: Muhammad Hamza Ihtisham (wx10lahore@ieee.org)

Event number (access code): 130 284 5597

Registration ID: This event does not require a registration ID

Event password: f4J4u9N36FT

Sunday, December 6, 2020 11:30 pm, West Asia Time (Islamabad, GMT+05:00)

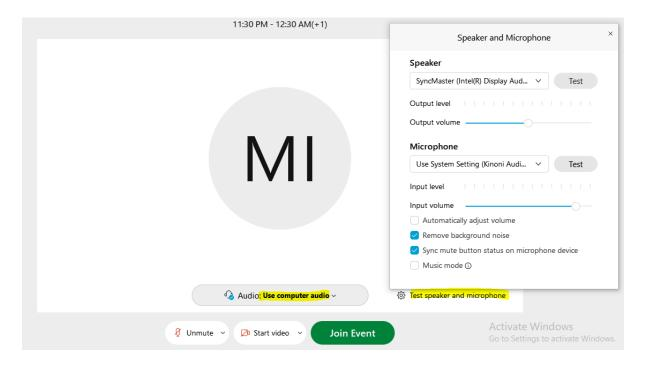


Join the audio conference only

- +1-415-655-0002 United States Toll
- 1-855-282-6330 United States Toll Free

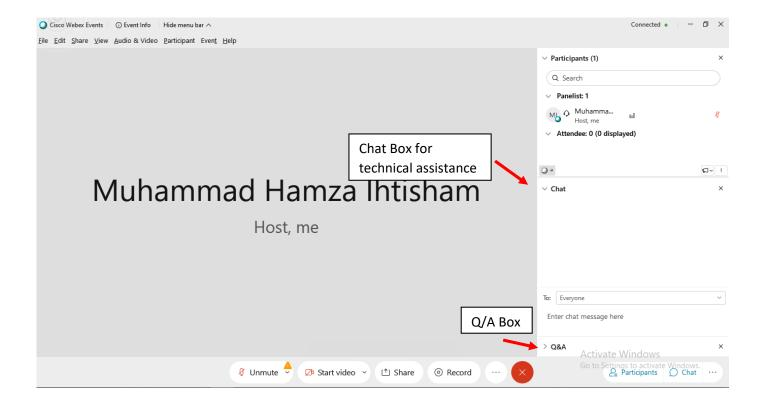
Global call-in numbers | Toll-free dialing restrictions

Step 4: WEBEX.



Before clicking the Join Event, kindly test microphone and speaker for safe side. Make sure you select the right device as **Speaker** and **Microphone**.

Basic Introduction the WEBEX USER Interface.



For further assistance or Query, please feel free to contact.

Muhammad Hamza Ihtisham muhammad.hamza@ieee.org